
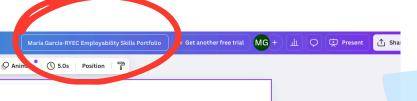
INSTRUCTIONS

EMPLOYABILITY SKILLS PORTFOLIO

1° STEP

Click on "Use template for new design" to make it your own.





2° STEP

Rename the project name. Follow your training provider's recommendation on how to name it or add your name.

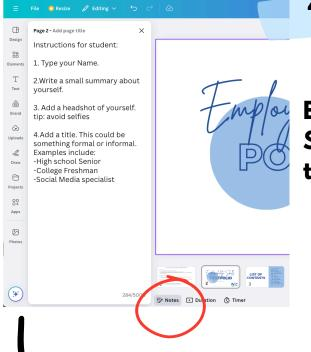
3° STEP

Start making it your own by putting your name on the first page.









Every page has instructions on the notes Section. Access it at the bottom left of the screen

5° STEP

The left toolbar allows you to edit and personalize your page.

